2021 Gender Pay Gap Report

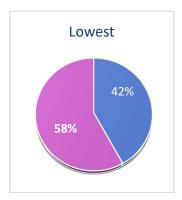
Pay and bonus gap between men and women

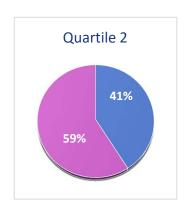
Proportion of employees who received a bonus

	Mean	Median
Pay gap	3.9%	-7.1%
Bonus gap	40.2%	8.6%

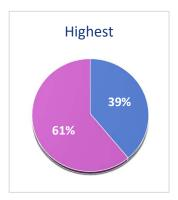


Pay quartiles (% of gender group in each pay quartile)









The data above is based on hourly rates of pay as at 5th April 2021 and also shows the difference in bonus payments to men and women in the preceding year.



We are confident that employees are paid equally for undertaking equivalent roles in our business, irrespective of their gender. Everybody is offered the same opportunity to grow and develop and we're proud of our diverse workforce.

Our mean pay and bonus gaps are primarily a result of there being more male employees in more senior roles currently. Despite this, females typically receive more in pay when looking at our median pay gap figure.

We will continue to offer and create opportunities for talented people and ensure that they continue to be rewarded fairly and consistently.

I confirm the accuracy of the data reported.



